

## Q3 2024 Electric Rates Report

The Public Advocates Office at the California Public Utilities Commission December 5, 2024

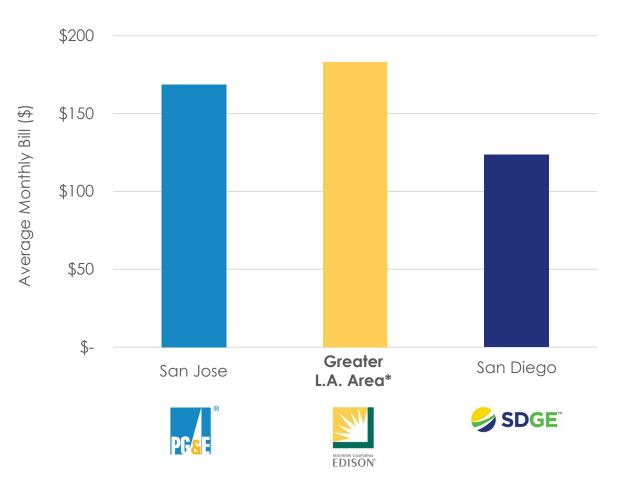


### **About**

- The Public Advocates Office represents utility customers' interests primarily by participating in proceedings before the California Public Utilities Commission and engaging in other policymaking forums.
- The California electric utilities recover their operational and investment costs through the rates they charge their customers. These rates regularly change due to many factors. We track the rates and develop recommendations to minimize costs to ratepayers.
- This report summarizes residential electric rate changes across Pacific Gas and Electric (PG&E), San Diego Gas & Electric (SDG&E), and Southern California Edison (SCE) service territories through October 1, 2024.

## Bills compound affordability challenges across the state

#### Average October 1, 2024, Electric Bill by City



- Over the last few years electric bills are generally rising due to higher electricity use (e.g., air conditioning) and higher overall electricity prices ("rates").
- Low-income households are most disproportionately impacted from higher rates and bills.



## Nearly 1 in 5 households are behind on their energy bills

	# of Customers in Arrears	% of Customers in Arrears	Average Amount Owed
PG&E	1,018,371	18%	\$675
SOUTHERN CALIFORNIA EDISON®	883,195	19%	\$1,052
<b>SDGE</b> <sup>™</sup>	312,665	23%	\$642
Combined	2,214,231	19.1%	\$821



## Residential average rates have significantly increased

	Average Rate (\$ per kWh)	<b>3-year Change</b> Jan 2021 to Oct 2024	10-year Change Jan 2014 to Oct 2024
PG&E	\$0.380	↑ 56%	† 118%
SOUTHERN CALIFORNIA EDISON®	\$0.325	† 48%	<b>↑86%</b>

↑ 21%



**†** 83%

**SDGE**<sup>™</sup>

\$0.385



## Main electricity rate drivers

## 10-Year Change Jan 2014 to October 2024

### **Primary Statewide Drivers**



↑ 118%



**↑86%** 



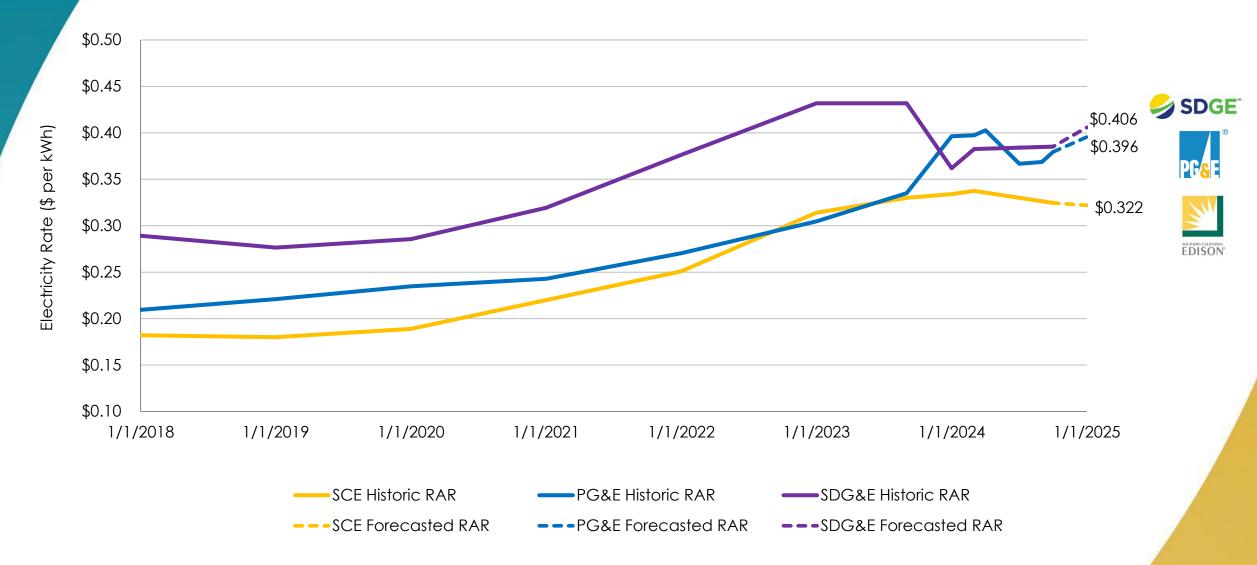
**↑ 83%** 

- 1. Wildfire mitigation
- Transmission and distribution investments
- 3. Rooftop solar incentives ("net energy metering")

Source: California Public Utilities Commission SB 695 report: Report to the Governor and Legislature on Actions to Limit Utility Cost and Rate Increases... (2023)

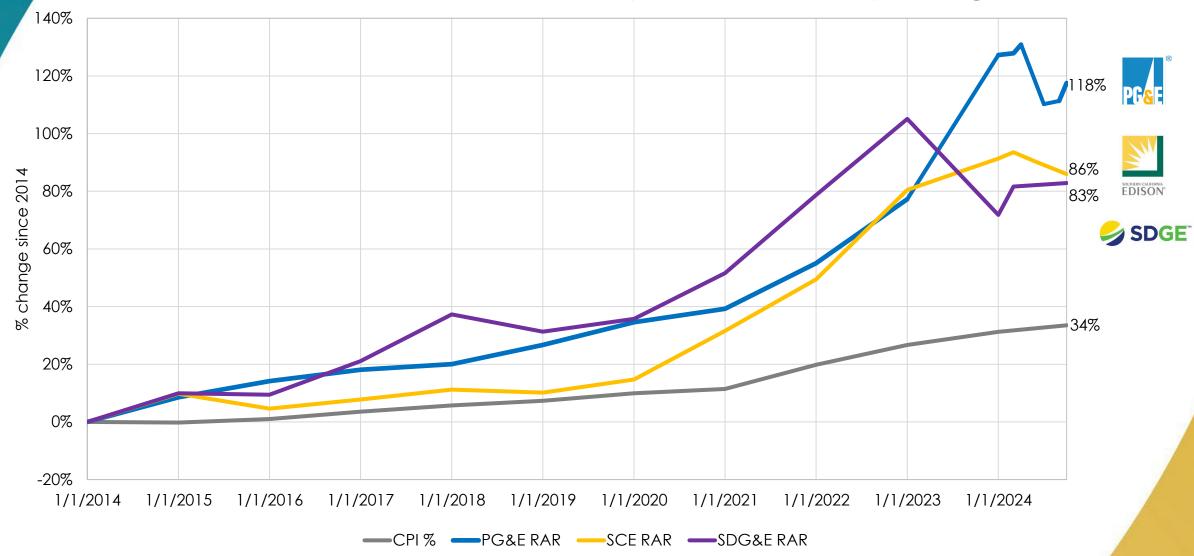


## Average Residential Electricity Rates (RAR)



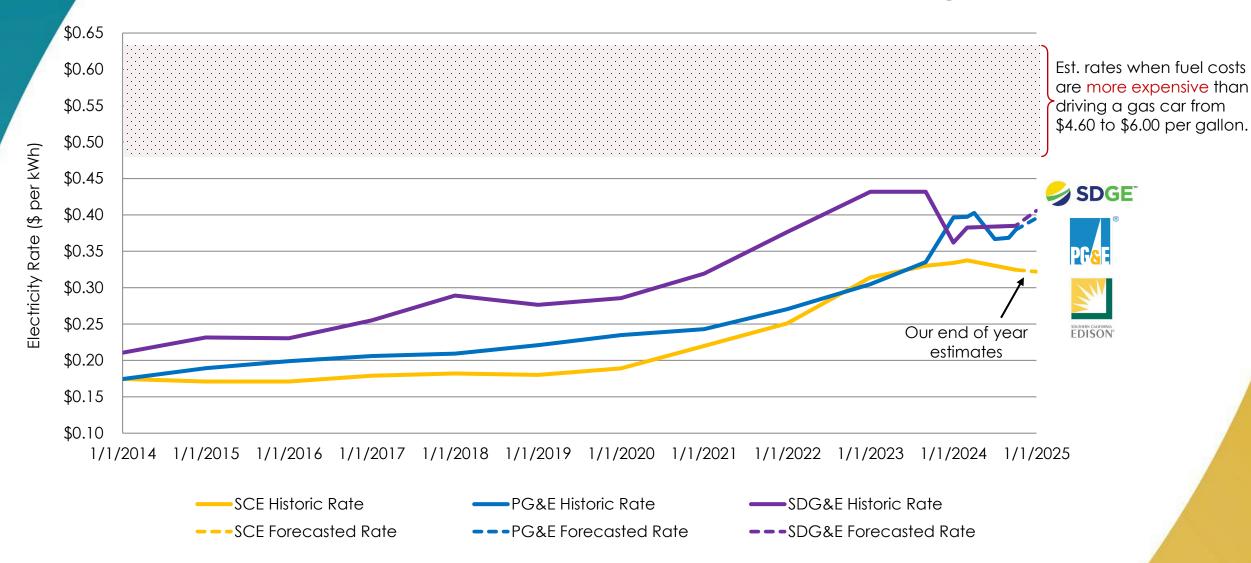


## Rates have increased substantially since 2014, surpassing inflation





### EV Fuel Price Parity w/ Bundled Residential Average Rate





## Wildfire-Related Revenue Requirement (RRQ) by Utility

		Jan 2023	Percentage of Total RRQ 2023	June 2024	Percentage of Total RRQ 2024
	PG&E	\$2,398,830,000	15%	\$5,213,266,000	24%
	SCE	\$1,447,261,000	9%	\$2,026,051,000	11%
	SDG&E	\$249,636,000	6%	\$483,870,000	12%

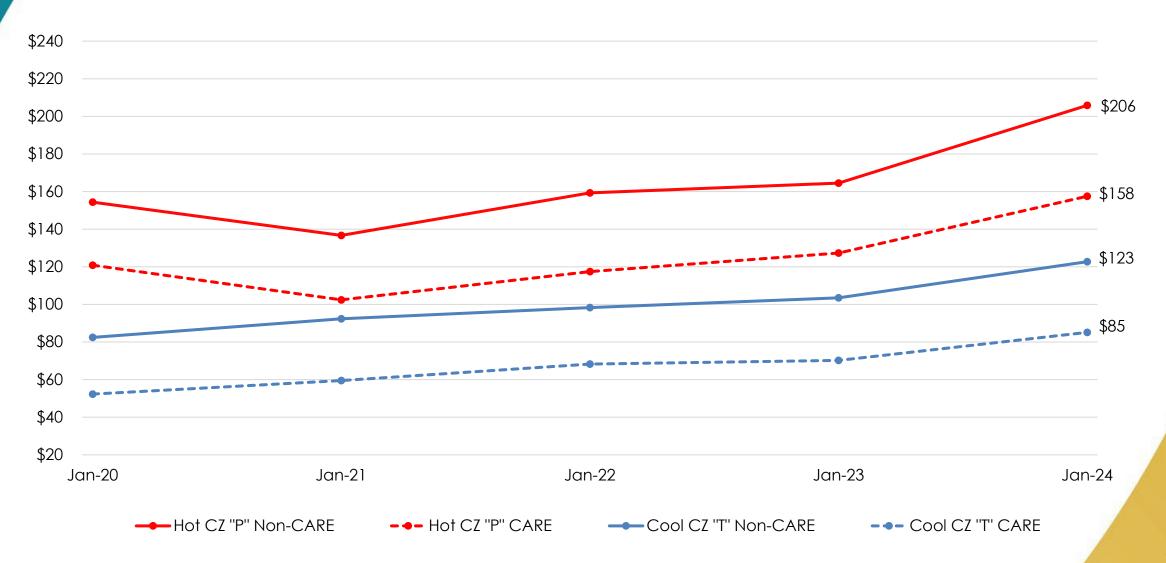


## Historic Trend of Average Electricity Bills

Using a Sample of Hot & Cool Climate Zones from each IOU's Service Territory

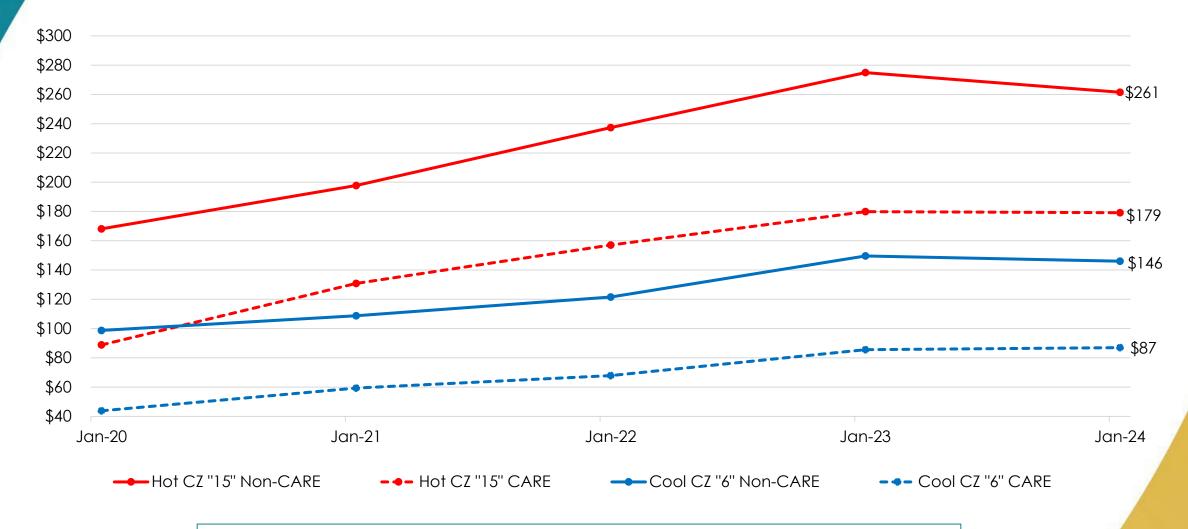


# PG&E's Average Monthly Electricity Bills for CARE & Non-CARE Customers in Hot and Cool Climate Zones





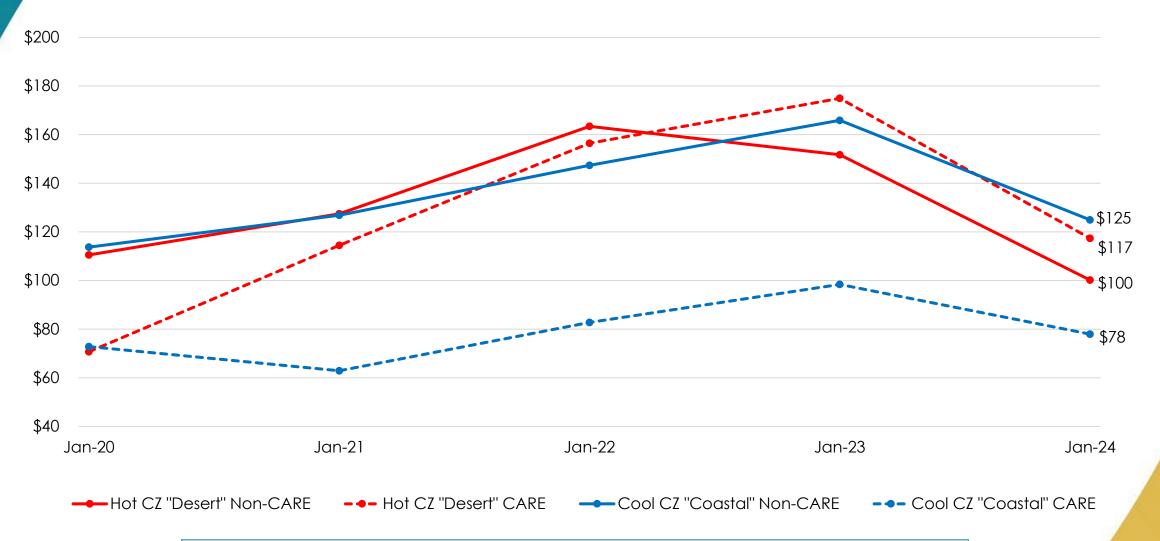
# SCE's Average Monthly Electricity Bills for CARE & Non-CARE Customers in Hot and Cool Climate Zones



SCE's 15 hot climate zone has relatively high average usage of around 730 kWh monthly usage across Non-CARE & CARE customers. For Comparison, 6 cool CZ customers average around 400 kWh of monthly electricity usage.



# SDG&E's Average Monthly Electricity Bills for CARE & Non-CARE Customers in Hot and Cool Climate Zones



SDG&E's CARE customers in its Desert Climate Zone use more electricity on average than both their Non-CARE counterparts and SDG&E's Coastal customers.

#### More information

We develop recommendations to ensure that energy, water, and communications services provided by investor-owned utilities are affordable, safe, and reliable.

Visit our website at <u>www.publicadvocates.cpuc.ca.gov</u>

#### Contact us

- Mary Flannelly, Policy & Communications Advisor mary.flannelly@cpuc.ca.gov
- Tara Dias-Andress, Legislative Advisor tara.andress@cpuc.ca.gov





## Appendix

Assumptions & Additional Utility Data



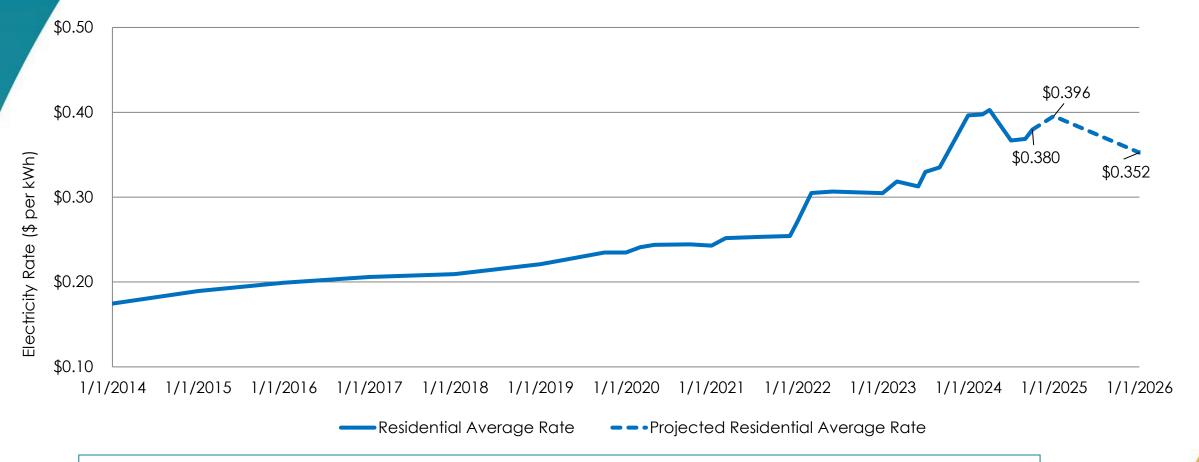
## Electric Vehicle (EV) Fuel Price Parity Assumptions (Slide 9)

- Internal Combustion Engine (ICE) MPG: 28
- EV MPGe: 100
- \$/Gallon Range: 4.60 6.00
- kWh/Gallon (EPA est.): 33.7

((EV MPGe / ICE MPG) \* \$/Gallon) ÷ kWh/Gallon = \$0.487 to \$0.635 \$/ kWh equivalent



## PG&E Rate Change | Residential Average Rate



PG&E is implementing their latest sales forecast for 2025 - a decrease from previous sales totals leading to increasing rates. Interim rate relief for PG&E's pending 2023 WMCE (Wildfire-related Distribution) revenue requirement of \$1.6 billion, from A.23-12-001, reduces PG&E's previous forecasted rate for 1/1/2025 as cost recovery is spread across 2025 and 2026 as well. We may see a decrease from 1/1/2025 to 1/1/2026 primarily due to fluctuations in wildfire-related distribution revenue requirements mostly from PG&E's pending application to issue recovery bonds, known as wildfire rate relief bonds (A.24-06-013), which will provide credit to customers of approximately \$2.4 billion, starting in April 2025 and coming off rates in March 2026.



## PG&E Q3 2024 Changes to Revenue Requirement

On September 1, 2024, PG&E submitted Advice Letter 7366-E, to update electric rates effective September 1, 2024. The largest revenue changes include:

- Assembly Bill (AB) 1054 Finance Order #3 Finalizing charges for issuance of the third series of Wildfire Hardening Recovery Bonds
- As a result of the changes submitted in this AL, PG&E's total authorized revenue requirement in rates will increase by approximately \$175 million, or by 1%.

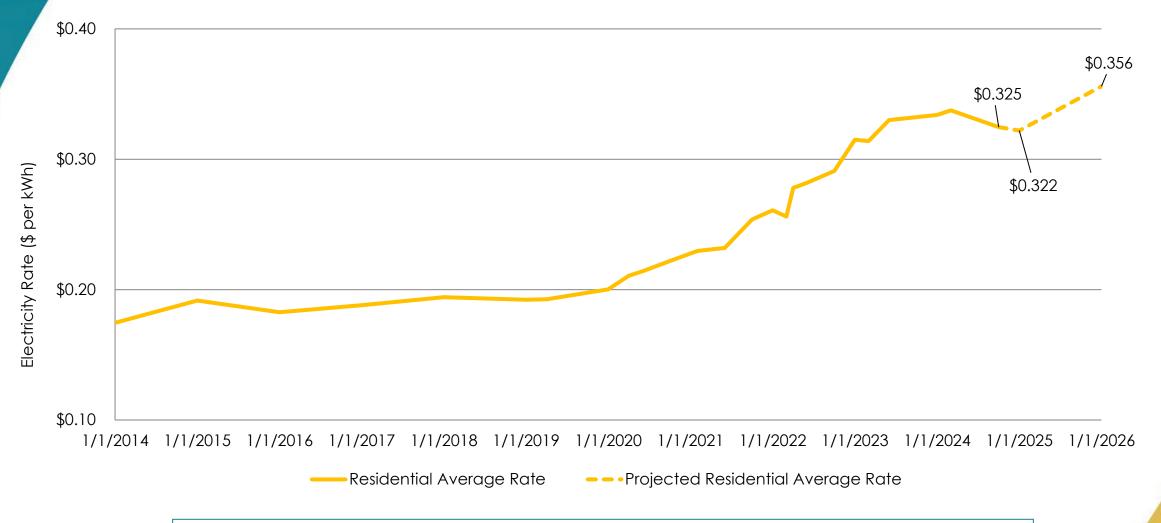
On September 30, 2024, PG&E submitted Advice Letter 7382-E, to update electric rates effective October 1, 2024. The largest revenue changes include:

2023 Wildfire Mitigation and Catastrophic Events (WMCE) Interim Rate Relief PG&E is implementing the authorized revenue requirement of \$943.9 million from
D.24-09-003, plus interest, in electric distribution rates to be recovered over a 17month period from October 1, 2024, through February 28, 2026.

October 1, 2024 Rate Change: The authorized revenue requirement changes resulted in a residential average rate (RAR) increase of approximately **3%** for bundled service customers relative to rates in effect on September 1, 2024.



## SCE Rate Change | Residential Average Rate



Expected rate increase from 1/1/2025 to 1/1/2026 is due primarily to implementing SCE's 2025 GRC, from A.23-05-010.





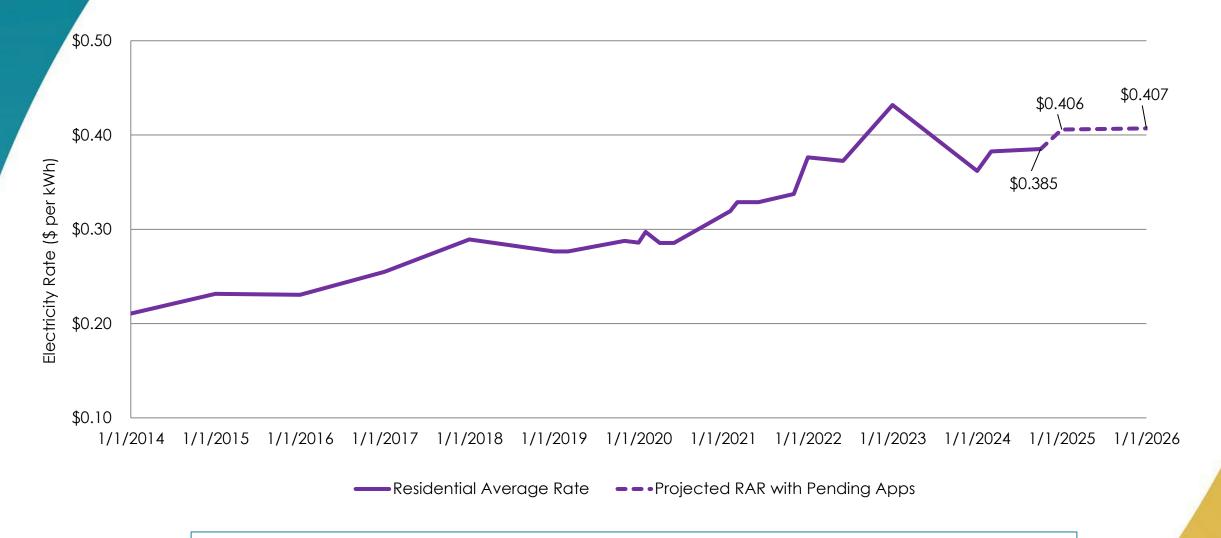
From Advice Letter 5379-E, effective October 1, 2024:

SCE's authorized revenue requirements is decreasing from Q2 levels by \$248.010 million effective October 1, 2024. Primary changes to the revenue requirement include:

- 1. Generation Overcollection, Refund to Ratepayers Overcollection in SCE's ERRA Trigger leading to an authorized refund of \$742 million to bundled service customers from Decision 24-08-015.
- 2. Implements 55% of SCE's Wildfire Cost Request The CPUC is granting SCE interim rate relief of \$210 million 55% of the requested \$383.5 million for 2022 Wildfire Mitigation and Vegetation Management costs. This is consistent with the cited decision (D.24-07-012).
- Quarterly Rate Change: The authorized revenue requirement changes will result in an overall residential average rate (RAR) decrease from Q2 to October 1 of approximately 2.2% for bundled service customers relative to rates in effect on June 1, 2024.



## SDG&E Rate Change | Residential Average Rate



Expected rate increase from 10/1/2024 to 1/1/2025 is due primarily to implementing SDG&E's 2024 GRC, from A.22-05-016.



## SDG&E Q3 2024 Changes to Revenue Requirement

From Advice Letter 4507-E, rates effective October 1, 2024:

This AL will increase revenue requirements due to 2014 to 2022 costs recorded for Catastrophic Emergency Memorandum Account (CEMA) events, including the COVID-19 pandemic, as well as the costs collected on behalf of San Diego Regional Energy Network (SDREN), who will provide energy efficiency programs to customers. The changes include:

- Updates to electric distribution rates to recover \$29.3 million over a one-year period beginning October 1, 2024.
- Updates to the PPP electric rate, specifically the Energy Efficiency (EE) subcomponent, to collect the authorized budget for SDREN for program year 2024, in the amount of \$9.5 million over 12 months in electric revenue requirement beginning October 1, 2024. The total SDREN budget of nearly \$120 million is expected to come into rates in the next 3 years.

Quarterly Rate Change: The authorized revenue requirement changes result in a residential average rate (RAR) increase of approximately **0.66%** for bundled service customers relative to rates in effect on March 1, 2024.